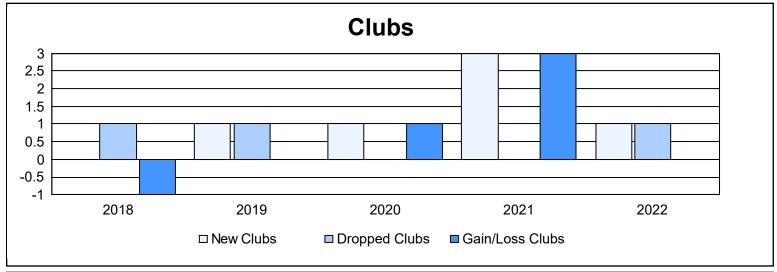
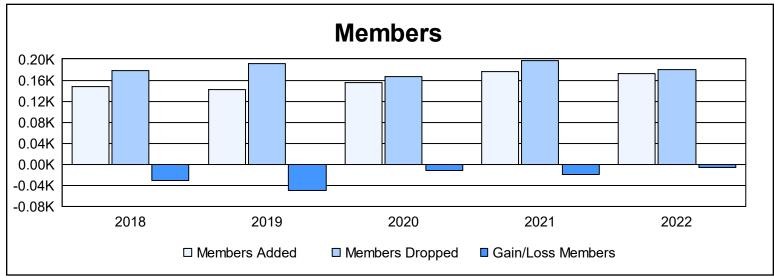
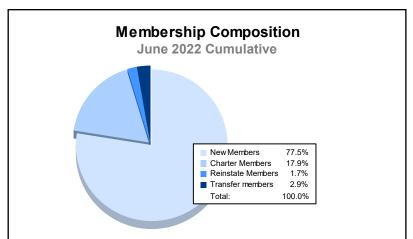
District 13 OH2 As of June 2022 Cumulative

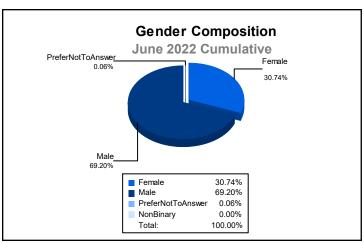
Year	New Clubs	Dropped Clubs	Gain/ Loss Clubs	New Members	Charter Members	Reinstate Members	Transfer Members	Total Member Added	Total Members Dropped	Gain/ Loss Members
2017-2018	0	1	-1	139	1	4	4	148	179	-31
2018-2019	1	1	0	101	33	4	4	142	191	-49
2019-2020	1	0	1	111	31	7	7	156	167	-11
2020-2021	3	0	3	96	61	7	13	177	197	-20
2021-2022	1	1	0	134	31	3	5	173	180	-7
Average	1	1	1	116	31	5	7	159	183	-24





MBR0065 Page 1 of 2 9/12/2022 2:36:09PM





MBR0065 Page 2 of 2 9/12/2022 2:36:09PM